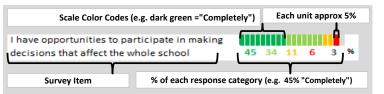
MY VOICE, MY SCHOOL Parent/Guardian Survey 2014 Report

HOW TO READ THIS REPORT



MEASURE SCORES

• Scores are calculated by aggregating the response items in that measure, giving more weight to those reponse items that are harder to agree with.

 Because schools are compared to other schools in the district, performance may be labeled "weak" despite having a majority of positive responses to individual items.

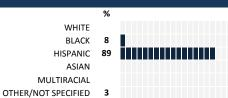


RESPONSE RATE

My School's Response Rate 46%

- Results not reported for schools with a response rate less than 30%
- Results not reported for subgroups of less than 10; however, subgroup responses are included in school's aggregate ("All") results.
- Response rate estimated by dividing the school's April 2014 enrollment by total number of children parents report having at the school.

SURVEYED PARENT RACE



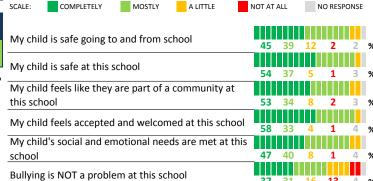
SCHOOL RECOMMENDATION

My School's Average Score

8.4

SCHOOL SAFETY

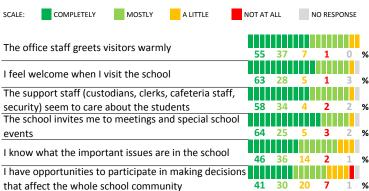
How much do you agree with the following statements about your child's school?



SCHOOL COMMUNITY

My School's Score	60	STRONG
-------------------	----	--------

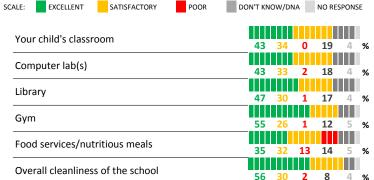
How much do you agree with the following statements about your child's $\$ school?



QUALITY OF FACILITIES

My School's Score	66	STRONG
-------------------	----	--------

How would you rate the quality of the following facilities at your school?



PARENT-TEACHER PARTNERSHIP

My School's Score	4 NEUTRAL
-------------------	-----------

iviy School's Score	44	NEUTRAL				
How much do you agree with the following statements about your child's						
teacher?						
SCALE: COMPLETELY MOSTLY A LITTLE	NOT AT	ALL	N	O RESPO	ONSE	
The teacher(s) respects me				Ш		
The teacher(s) respects me	68	25	3	1	2	%
The teacher(s) does his or her best to help my c	hild					
learn	61	33	5	1	1	%
The teacher(s) always has my child's best intere	st in					
mind	60	31	7	0	2	%
I am comfortable sharing my concerns with this						
teacher(s)	53	34	8	2	3	%
My child can learn a lot from this teacher(s)						
		35	5	1	2	%
My child will be more successful as an adult bed	ause					
of this teacher(s)	52	38	7	1	2	%
The teacher(s) let me know what they are work	ing					
on in class	39	30	17	10	4	%
The teacher(s) contacts me personally to discus	s my			Ш		
child (strengths, weaknesses)	35	28	16	19	2	%
The teacher(s) provides suggestions for how to						
support my child in school	40	32	14	12	2	%

ADDITIONAL ITEMS

609691

How much do you agree with the following statements?

SCALE: COMPLETELY MOSTLY A LITTLE	NOT AT ALL NO RESPONSE	
I'm happy with my child's summer learning		
opportunities.	45 38 7 6 4 %	
I feel like grading practices in this school are fa	ir 47 41 8 1 3 %	
	4/ 41 6 1 3 %	
The children at this school respect the school staff	taff	
The children at this school respect the school s	42 42 11 2 4 %	

Network - Network 5



Office of Accountability

School ID -

November 2014